SG IS FUND - SG CREDIT MILLESIME 2029

Monthly Factsheet


INVESTMENT OBJECTIVE

The investment objective of the Sub-Fund SG IS FUND - SG Credit Millesime 2029 is to achieve the best possible investment returns over the pre-defined investment horizon, by investing in bonds that generate environmental benefits and whose selected issuers follow good governance and social practices.

PERFORMANCE

Past performance should not be seen as an indication of future performance.

PERFORMANCE GRAPH (base 100)



RETURN

Cumulative	1 month	3 months	Year-to- date	1 yea	ar 3 year	s * 5 yea	rs * Launch*
Fund	0.76%	1.14%	0.75%	6.219	%	-	- 5.33%
Calendar Year		2024	2023	3	2022	2021	2020
Fund		-		-	-	-	-

Source : Société Générale Investment Solutions (Europe)

RISK & VOLATILITY MEASURES

		Volatility		Beta	Sharpe Ratio
	1 year	3 years *	5 years *		
Fund	2.21%	-	-	-	-

Source : Société Générale Investment Solutions (Europe)

APRIL 2025

SHARE CLASS RETAIL EUR

LU2716662098

Synthetic Risk Indicator (SRI) (1)



Less risky Lower potential yield More potential yield

SFDR

Article 8

Recommended investment horizon

Fund assets

EUR 443.34 M

NAV

EUR 267.33

Fund base currency

FUR

Share class currency

EUR

Inception date

15/01/2024

Legal Form

UCITS Luxembourg SICAV

Management Company

Société Générale Investment Solutions (Europe)

Manager Name

Bertrand Durnez

Valuation / Subscriptions / Redemptions

Minimum subscription

1 share

Other share classes

One Off Costs

Entry Costs 5.00% Exit Costs 0.80%

Ongoing Costs

0.90% Other Costs Transaction Costs 0.10%

(1) Risk scale from 1 (lowest risk) to 7 (highest risk), the lowest category does not mean a risk-free investment. The risk and reward category shown is not guaranteed to remain unchanged and that the categorisation of the Sub-Fund may shift over time. The prospectus, the KIID (Key Investor Information Document) and annual reports of the Fund are available at https://

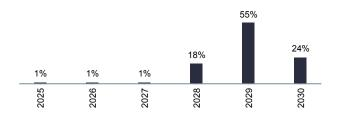
investmentsolutions.societegenerale.lu/en/ and on request at the registered office of SG IS Fund, of the Management Company or of the Custodian Bank. (2) © 2025 Morningstar, Inc. all rights reserved. The information contained herein: (1) is proprietary to Morningstar and/or its information providers: (2) may not be reproduced or redistributed; and (3) is presented without warranty as to its accuracy, completeness or timeliness. Neither Morningstar nor its information providers shall be liable for any loss or damage arising from the use of this information.

SG IS FUND - SG CREDIT MILLESIME 2029

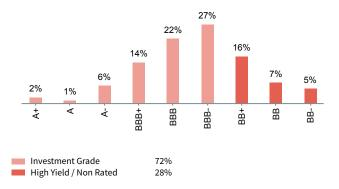
REGIONAL BREAKDOWN



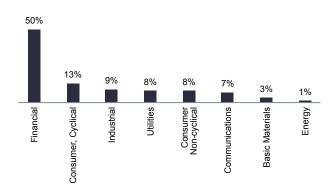
MATURITY BREAKDOWN



RATING BREAKDOWN



SECTOR BREAKDOWN



TOP 5 HOLDINGS

Name	Weight	Country	Sector
CTP NV 4.75% 05/02/2030	1.9%	Netherlands	Financial
IMERYS SA 4.75% 29/11/2029	1.7%	France	Industrial
LA MONDIALE VARIABLE PERPETUAL	1.7%	France	Financial
BNP PARIBAS VAR PERPTUAL	1.6%	France	Financial
ERSTE GROUP BANK AG VAR PERP	1.5%	AUSTRIA	Financial

PORTFOLIO STATISTICS

Yield to Convention	3.8%
Average coupon	4.3%
Average Premium	183
Mod. Duration	3.63
Average rating	BBB-
Average weight	1.1%
Number of issuers	89
Investment Grade weight	72.0%
High Yield weight	28.0%
Green & Social Bonds	63.3%
Average life	4.06498

Source: Société Générale Investment Solutions (Europe) as at 30/04/2025.

Actual weighting and investment allocations are subject to change on an ongoing basis and may not be exactly as shown. Investors should understand the different asset classes which make up the strategy as they have different risk characteristics. Investments may be subject to market fluctuations and the price and value of investments and the income derived from them can go down as well as up. Your capital may be at risk and you may not get back the amount you invest. The tax benefits and liabilities will depend on individual circumstances and may change in the future.

The content of this document should not be interpreted as an investment service or as investment advice, and under no circumstances is it to be used or considered as an offer or incentive to purchase or sell a particular product. The content is intended for information purposes only and to provide investors with the relevant reference information for any investment decisions. It has no regard to the specific financial objectives of any individual investor, nor may it be construed as legal, accounting or tax advice. Past performance is no indication of future results.

Similarly, the present document is not intended as an incentive, offer or solicitation to invest in the asset categories listed herein. Investors are warned that the placing of stock market orders requires a perfect understanding of the markets and their governing legislation. Before investing, they must be aware that certain markets may be subject to rapid fluctuations and are speculative or lacking in liquidity. Accordingly, certain assets or categories of assets listed in the present document may not be appropriate for investors. In certain cases, investments may even bear an indeterminate high risk of loss that exceeds the initial investment made. Investors are therefore urged to seek the advice of their financial advisor or intermediary in order to assess the particular nature of an investment and the risks involved and its compatibility with their individual investment profile and objectives.

For Swiss investors: the Sub-Fund has been authorised for public sale by the Commission de Surveillance du Secteur Financier in Luxembourg and for public offering in Switzerland by the Swiss Financial Market Supervisory Authority (shortly 'FINMA'). The prospectus, the KIID (Key Investor Information Document) and annual reports of the Fund are available on the website www.fundinfo.com and can be obtained from our Representative and Paying Agent in Switzerland: Société Générale, Paris, succursale de Zurich, Talacker 50, Case postale 1928, 8021 Zurich.